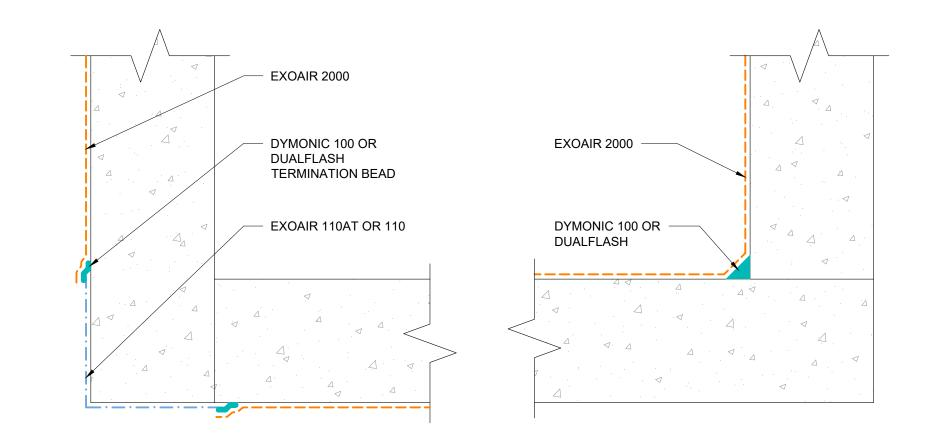


www.tremcocpg.com



## NOTES: EXOAIR PRIMER MUST BE USED WITH EXOAIR 110.

This detail is for general informational purposes, only. The project design professional determines, in its sole discretion, whether this detail or a functionally equivalent detail is best suited for the project with respect to any architecture, engineering, and design requirements, including any local building code requirements. If this document is not reviewed and the product is not approved for use by a licensed design professional, the customer agrees that the detail may contain substantive flaws requiring correction, and hereby releases Tremco CPG Inc. from any and all liability related to the design and installation of the product. This detail is subject to change without notice. Contact Tremco to ensure you have the most recent version.

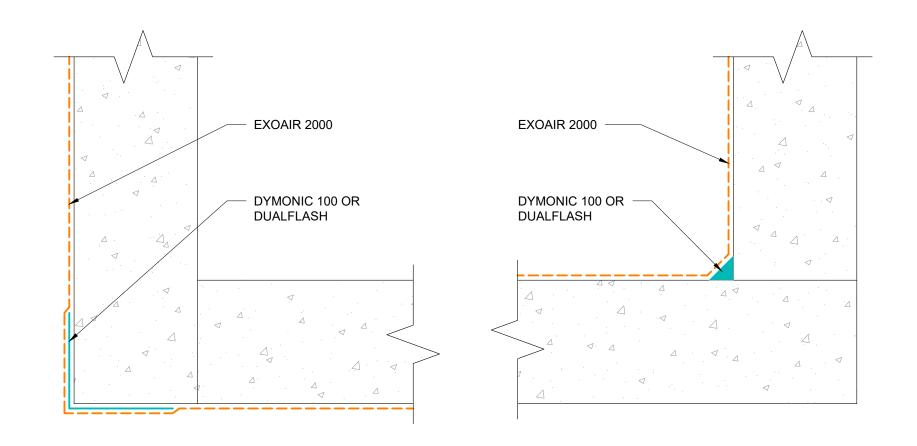


 ExoAir 2000

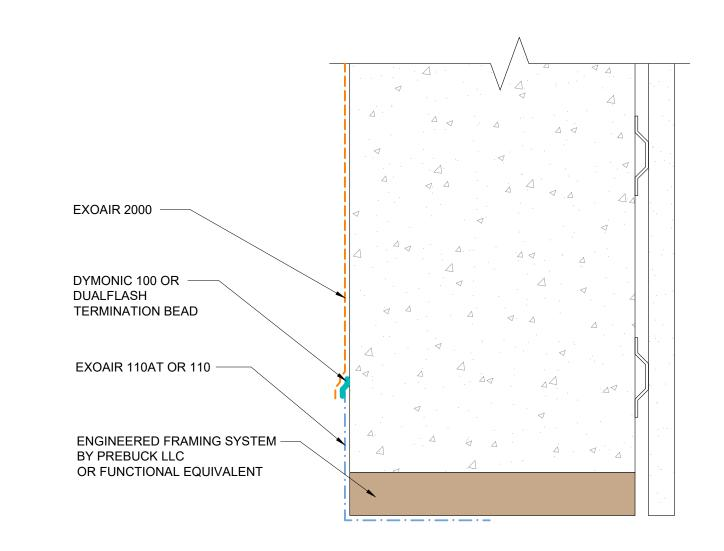
 Detail: Inside/Outside Corner - ExoAir 110/110AT Option
 File Name:
 AVB-2000C-C-01
 TREENCO

 Drawn by: KAB
 Checked by: SG
 Scale: NTS
 AVB-2000C-C-01
 TREENCO

 Revision #: 00
 Revised by: Date: 8/2/2024
 AVB-2000C-C-01
 Construction Products Group



ExoAir 2000						
	Detail: Inside/Outside Corner - Dymonic 100 Option		File Name:			
TREMCO	Drawn by: KAB	Checked by: SG	Scale: NTS	AVB-2000C-C-02	<b>y  TREMCO</b>	
	Revision #: 00	Revised by: -	Date: 8/2/2024	AVD-20000-0-02	Construction Products Group	
	www.tremcoopg.com					



NOTES: WINDOW AND BUILDING FACADE NOT SHOWN FOR CLARITY

EXOAIR PRIMER MUST BE USED WITH EXOAIR 110

This detail is for general informational purposes, only. The project design professional determines, in its sole discretion, whether this detail or a functionally equivalent detail is best suited for the project with respect to any architecture, engineering, and design requirements, including any local building code requirements. If this document is not reviewed and the product is not approved for use by a licensed design professional, the customer agrees that the detail may contain substantive flaws requiring correction, and hereby releases Tremco CPG Inc. from any and all liability related to the design and installation of the product. This detail is subject to change without notice. Contact Tremco to ensure you have the most recent version.



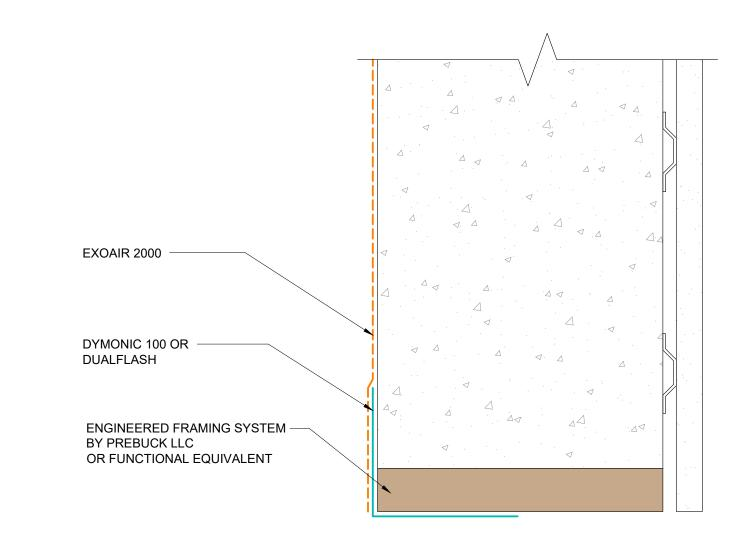
 ExoAir 2000

 Detail: ExoAir 2000 at Window Head with ExoAir /110110AT

 Drawn by: KAB
 Checked by: SG
 Scale: NTS

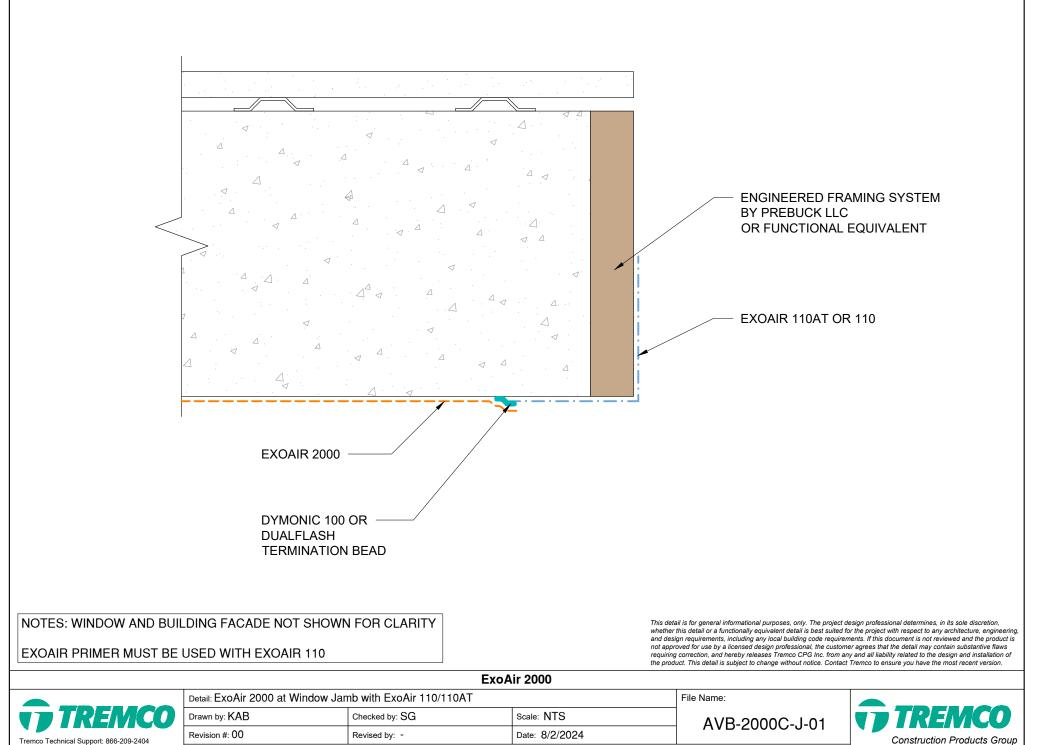
 Revision #: 00
 Revised by: Date: 8/2/2024

 www.tremccopg.com

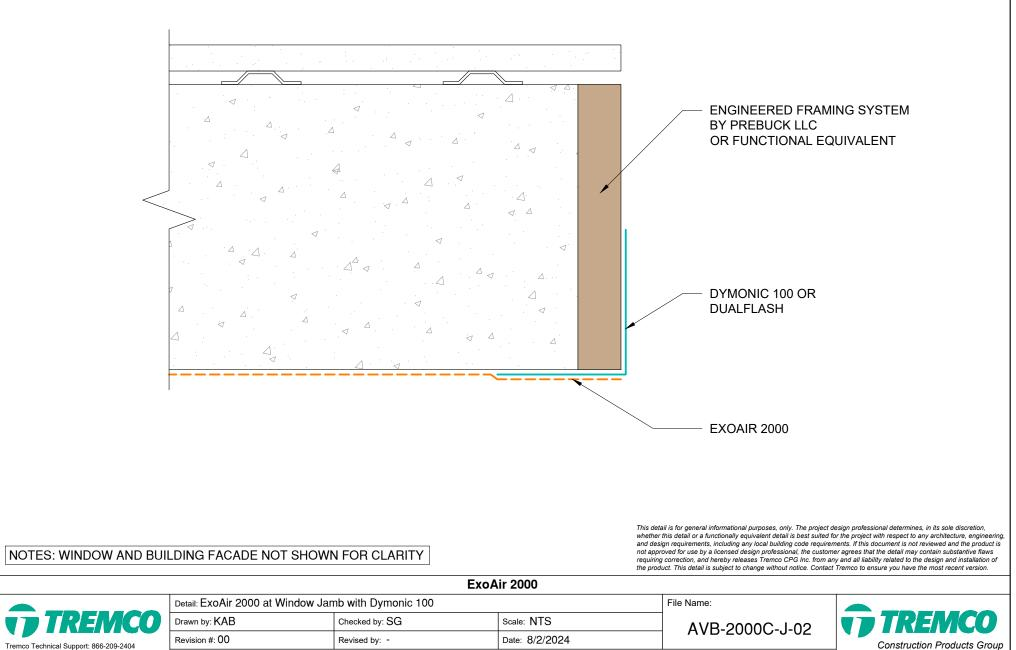


## NOTES: WINDOW AND BUILDING FACADE NOT SHOWN FOR CLARITY

ExoAir 2000						
	Detail: ExoAir 2000 at Window Head with Dymonic 100		File Name:			
<b>TREMCO</b>	Drawn by: KAB	Checked by: SG	Scale: NTS	AVB-2000C-H-02	<b>TREMCO</b>	
Tremco Technical Support: 866-209-2404	Revision #: 00	Revised by: -	Date: 8/2/2024	AVD-20000-11-02	Construction Products Group	
	www.tremcacpg.com			1		

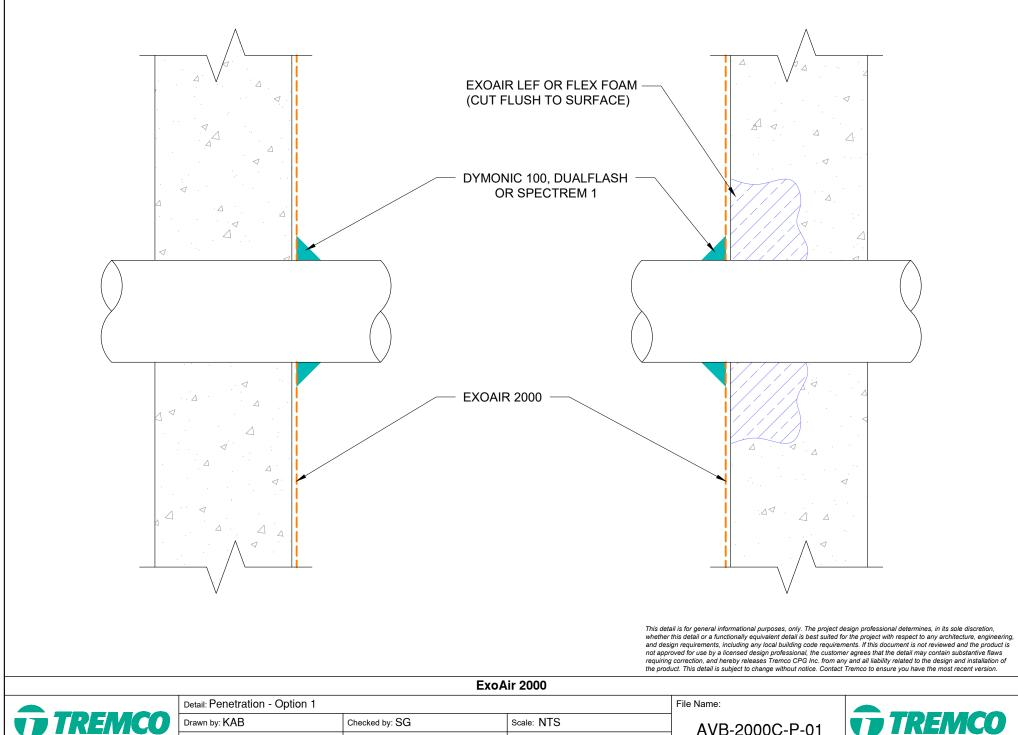


www.tremcocpg.com

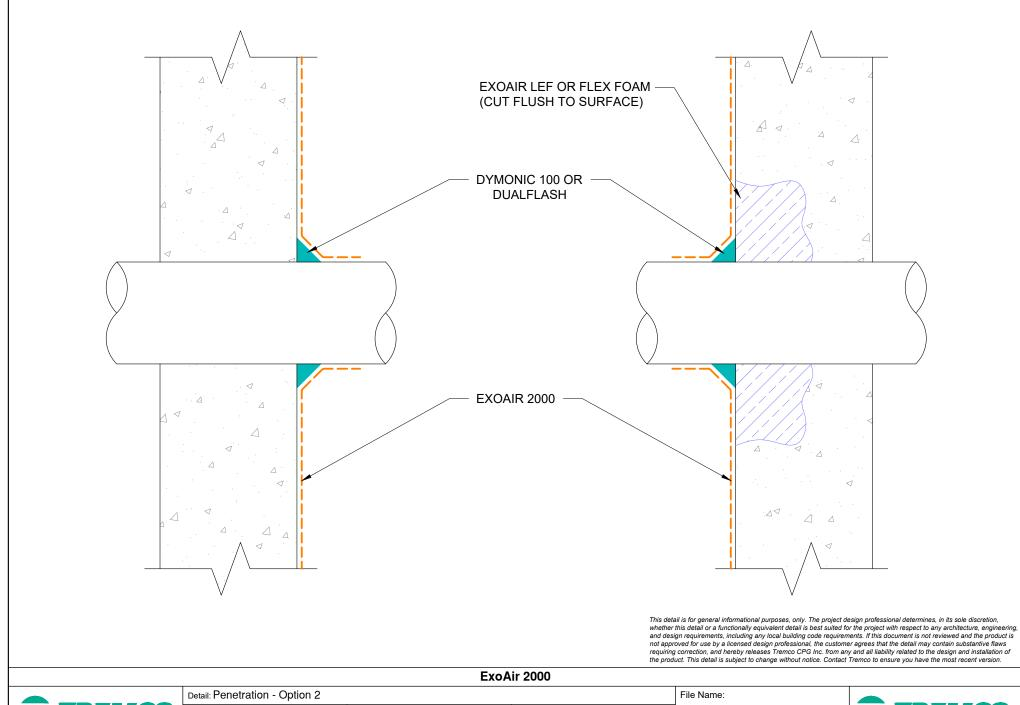


www.tremcocpg.com

Tremco Technical Support: 866-209-2404

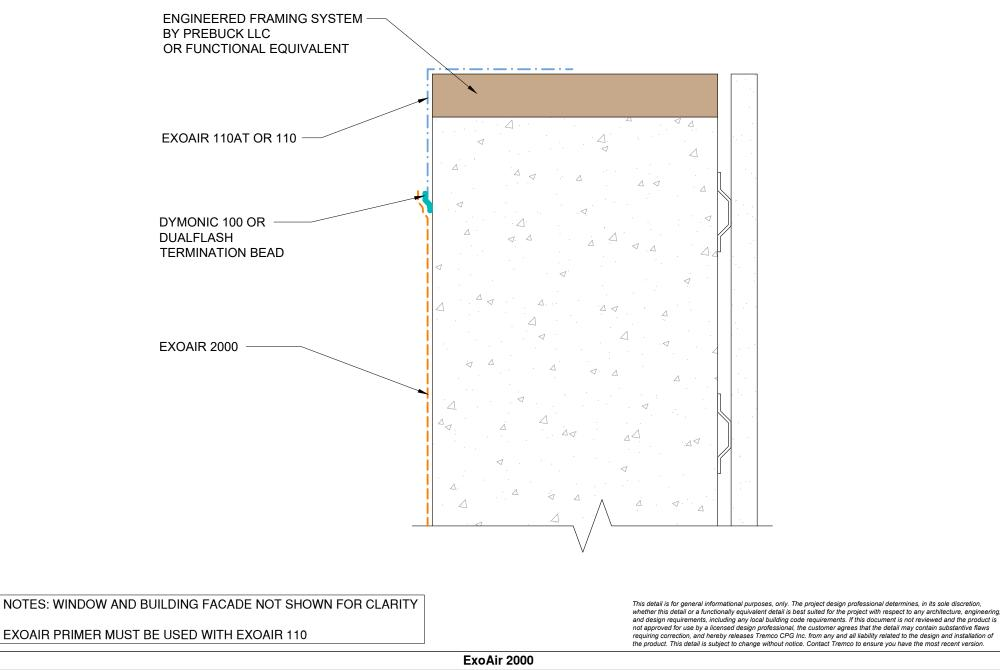


	Detail: Penetration - Option 1			File Name:		
<b>TREMCO</b>	Drawn by: KAB	Checked by: SG	Scale: NTS	AVB-2000C-P-01	<b>TREMCO</b>	
Tremco Technical Support: 866-209-2404	Revision #: 00	Revised by: -	Date: 8/2/2024	AVB-20000-1-01	Construction Products Group	
	www.tremcocpg.com				· · · · · · · · · · · · · · · · · · ·	



	Detail: Penetration - Option 2			File Name:	
REMCO	Drawn by: KAB	Checked by: SG	Scale: NTS	AVB-2000C-P-02	<b>TREMCO</b>
al Support: 866-209-2404	Revision #: 00	Revised by: -	Date: 8/2/2024	/// D 20000 1 02	Construction Products Group
	www.tremcocpg.com			•	· · · · · · · · · · · · · · · · · · ·

Tremco Technical



Checked by: SG

Revised by: -

Drawn by: KAB

Revision #: 00

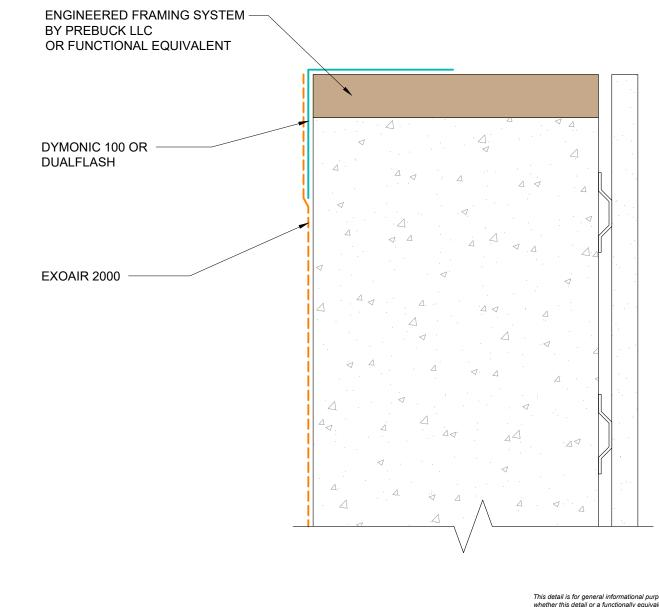
Tremco Technical Support: 866-209-2404

Detail: ExoAir 2000 at Window Sill with ExoAir 110/110AT Scale: NTS Date: 8/2/2024 www.tremcocpg.com

AVB-2000C-S-01

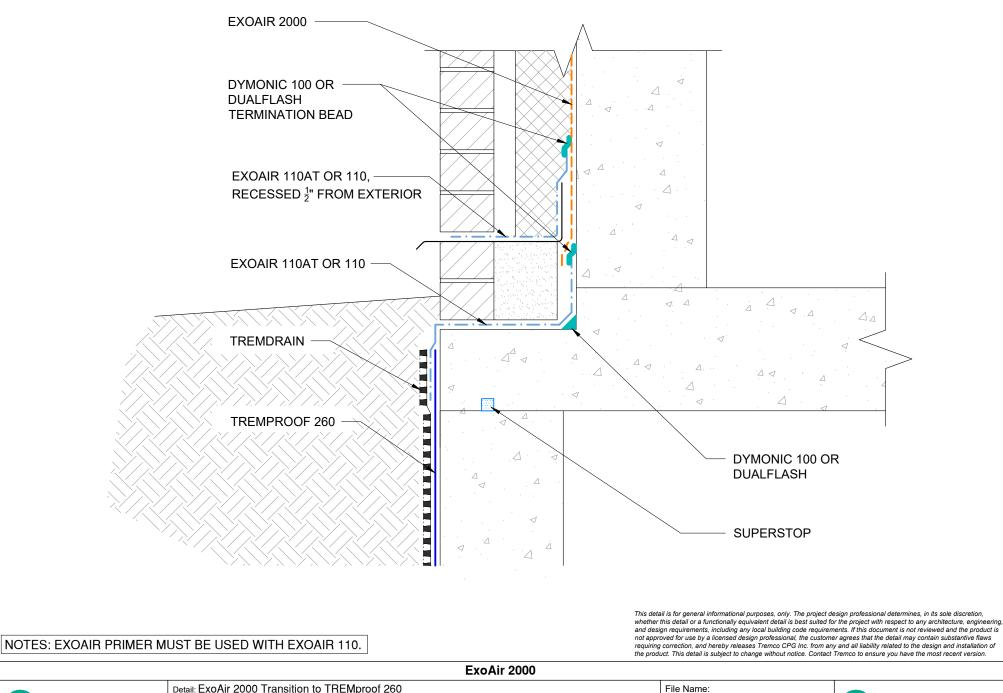
File Name:





## NOTES: WINDOW AND BUILDING FACADE NOT SHOWN FOR CLARITY

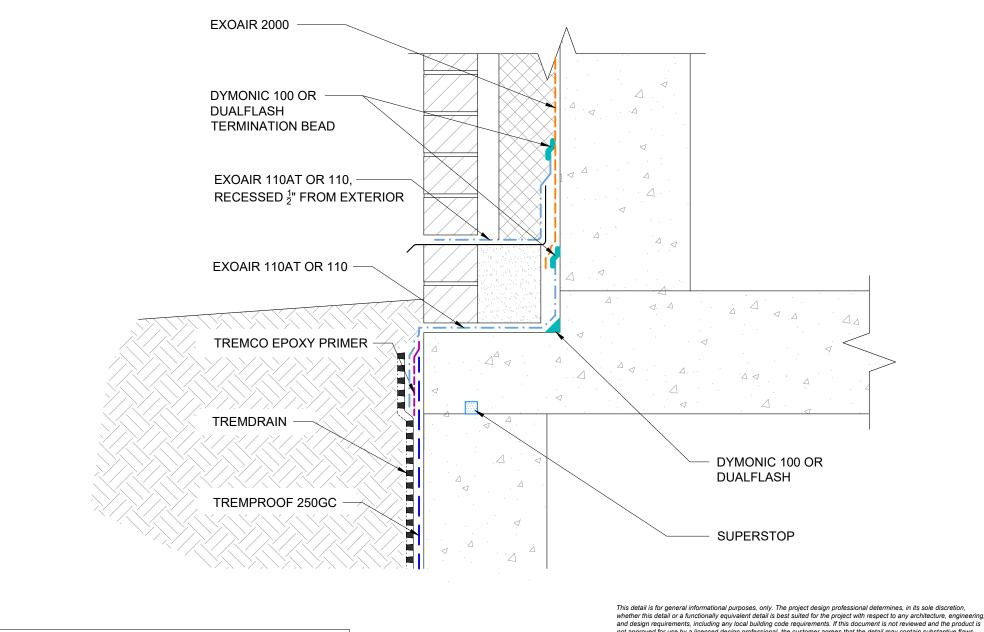
the product. This detain is subject to change without house. Contact th					menico to ensure you have the most recent version.	
ExoAir 2000						
	Detail: ExoAir 2000 at Window Sill with Dymonic 100		File Name:			
TREMCO	Drawn by: KAB	Checked by: SG	Scale: NTS	AVB-2000C-S-02	<b>v  TREMCO</b>	
	Revision #: 00	Revised by: -	Date: 8/2/2024	AVD-20000-3-02	Construction Products Group	
······	www.tremcocpg.com					



	Detail: ExoAir 2000 Transition to T				
TREMCO	Drawn by: KAB	Checked by: SG	Scale: NTS		
Tremco Technical Support: 866-209-2404	Revision #: 00	Revised by: -	Date: 8/2/2024		
	www.tremcocpg.com				

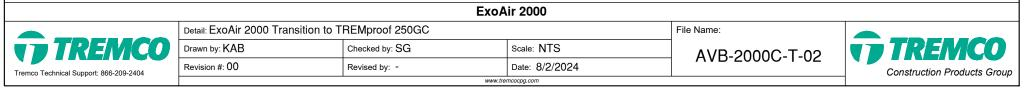
AVB-2000C-T-01

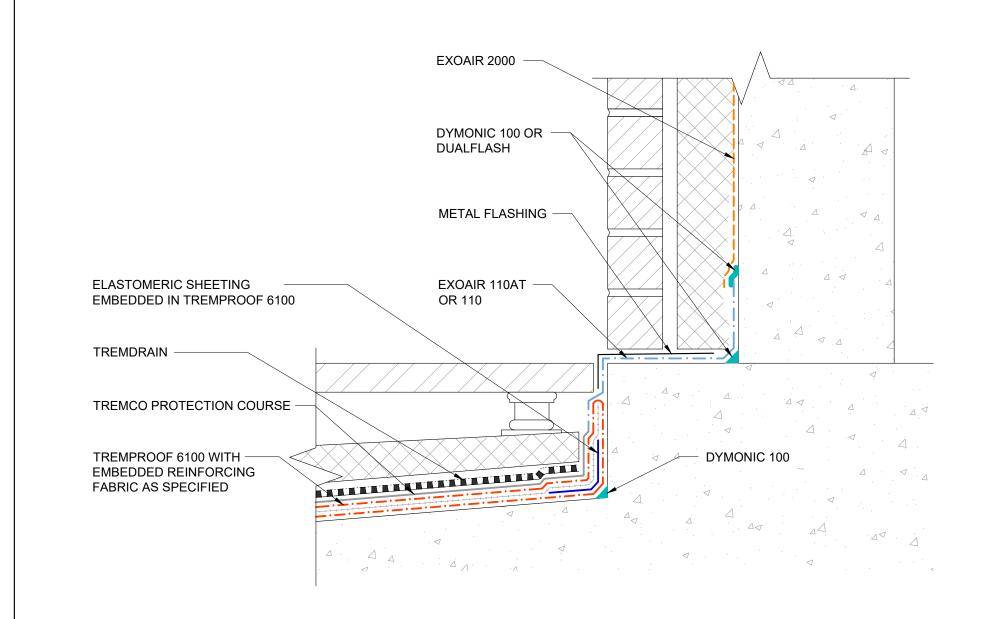




NOTES: EXOAIR PRIMER MUST BE USED WITH EXOAIR 110.

not approved for use by a licensed design professional, the customer agrees that the detail may contain substantive flaws requiring correction, and hereby releases Tremco CPG inc. from any and all liability related to the design and installation of the product. This detail is subject to change without notice. Contact Tremco to ensure you have the most recent version.





## NOTES: EXOAIR PRIMER MUST BE USED WITH EXOAIR 110.

